Tool for Immunoglobulin Genotype Elucidation via Rep-Seq (TIgGER)

Daniel Gadala-Maria

Last modified 2023-10-10

Contents

Introduction	. 1
Input	. 2
Novel allele detection	. 2
Inferring genotypes	. 4
Correcting allele calls	. 7
Evidence	. 8
References	. 8

Introduction

Adapative immune receptor repertoire sequencing (AIRR-Seq, Rep-Seq) data is currently the subject of much study. A key step in analyzing these data involves assigning the closest known V(D)J germline alleles to the (often somatically mutated) sample sequences using a tool such as IMGT/HighV-QUEST ([1]). However, if the sample utilizes alleles not in the germline database used for alignment, this step will fail. Additionally, this alignment has an associated error rate of $\sim 5\%$ ([2]), notably among sequences carrying a large number of somatic mutations.

Here we provide a **T**ool for Immunoglobulin Genotype Elucidation via Rep-Seq (TIgGER). TIgGER addresses these issues by inferring the set of Immunoglobulin (Ig) alleles carried by an individual (including any novel alleles) and then using this set of alleles to correct the initial assignments given to sample sequences by existing tools.

This vignette covers the following tasks:

- 1. Inferring the presence of novel IGHV alleles not in the germline database.
- 2. Inferring the personalized IGHV genotype of a sample.
- 3. Correcting the IGHV allele calls of a sample based on the IGHV genotype.

Additional information about the methods used by TIgGER is available in:

Gadala-Maria D, Yaari G, Uduman M, Kleinstein SH (2015) Automated analysis of high-throughput B cell sequencing data reveals a high frequency of novel immunoglobulin V gene segment alleles. *PNAS* 112(8):E862-70.

Input

TIgGER requires two main inputs:

- 1. Pre-processed Ig sequence data
- 2. Database germline sequences

AIRR-seq data is input as a data frame following the AIRR or Change-O standard where each row represents a unique observation and and columns represent data about that observation. The required names of the required columns are provided below along with a description of each.

Column Name	Description
SEQUENCE_IMGT or sequence_alignment	V(D)J sequence gapped in the IMGT gapped format ([3])
V_CALL or v_call	(Comma separated) name(s) of the nearest V allele(s)
J_CALL or j_call	(Comma separated) name(s) of the nearest J allele(s)
JUNCTION or junction	Junction nucleotide sequence
JUNCTION_LENGTH or junction_length	Length of the junction region of the $V(D)J$ sample

An example dataset is provided with the tigger package as SampleDb (Change-O format) and AIRRDb (AIRR format). It contains unique functional sequences assigned to IGHV1 family genes isolated from individual PGP1 (referenced in Gadala-Maria *et al.* 2015).

The database of germline sequences should be provided in FASTA format with sequences gapped according to the IMGT numbering scheme ([3]). IGHV alleles in the IMGT database (build 2014-08-4) are provided with this package as SampleGermlineIGHV. You may read in your own fasta file using readIgFasta.

Load packages required for this example library(tigger) library(dplyr)

Novel allele detection

Potential novel alleles can be detected by TIgGER. Some of these may be included in the genotype later (see below). findNovelAlleles will return a data.frame with a row for each allele tested for the presence of polymorphisms. If polymorphisms are found and the novel sequence passes all quality tests (see below), then the novel allele is named and the germline sequence is included in the data.frame. Additionally, the result will contain metadata on the parameters used when searching for novel alleles (which can be optionally changed in findNovelAlleles).

```
# Detect novel alleles
novel <- findNovelAlleles(AIRRDb, SampleGermlineIGHV, nproc=1)
# Extract and view the rows that contain successful novel allele calls
novel_rows <- selectNovel(novel)</pre>
```

The TIgGER procedure for identifying novel alleles (see citation above) involves taking all sequences which align to a particular germline allele and, for each position along the aligned sequences, plotting the mutation frequency at that postion as a function of the sequence-wide mutation count. While mutational hot-spots and cold-spots are both expected to have a y-intercept around

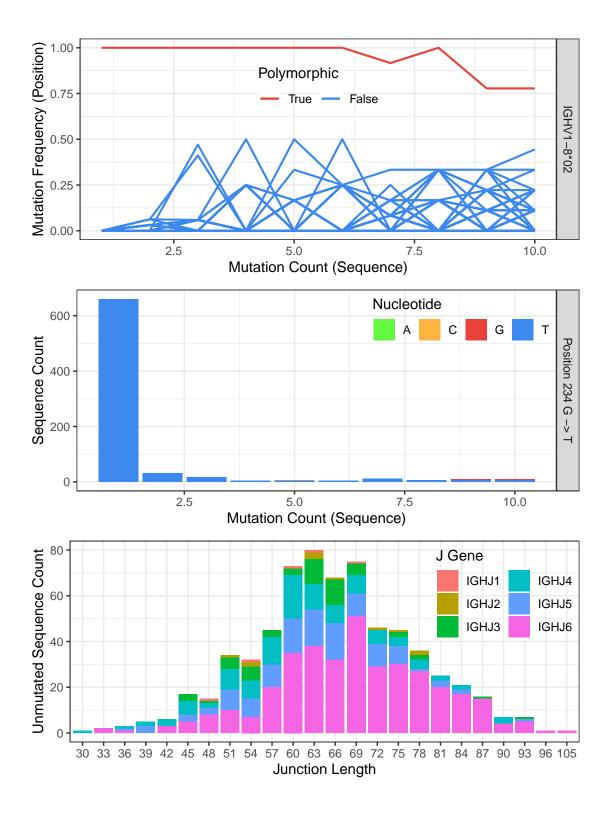
zero, polymorphic positions will have a *y*-intercept larger than zero. The required minimum *y*-intercept may be specified in findNovelAlleles by y_intercept, but defaults to 1/8. Passing this *y*-intercept threshold is the first of three pieces of evidence that support the novel allele.

The second piece of evidence supporting novel allele calls is the nucleotide usage at the polymorphic positions as a function of sequence-wide mutation count. We expect the polymorphic allele to be prevalent at all mutation counts, and we expect the mutation count equal to the number of polymorphisms in the novel sequence to be the most prevalent.

Finally, to avoid cases where a clonal expansion might lead to a false positive, combinations of J gene and junction length are examined among sequences which *perfectly match* the proposed germline allele. A true novel allele is expected to utilize a wide range of J genes, and sequences with different junction length can be ruled out as not being clonally related. The maximum portion of sequences which can consist of a specific combination of J gene and junction length may be specified in findNovelAlleles by j_max.

The three pieces of evidence desribed above can be viewed for any allele call made by findNovelAlleles using the function plotNovel.

```
# Plot evidence of the first (and only) novel allele from the example data
novel_row <- which(!is.na(novel$polymorphism_call))[1]
plotNovel(AIRRDb, novel[novel_row, ])</pre>
```



Inferring genotypes

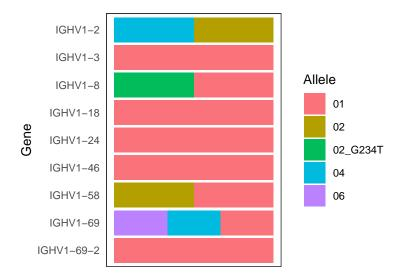
An individual's genotype can be inferred using the functions inferGenotype or inferGenotypeBayesian. Using one of this functions allows to remove from the genotype rare/erroneous allele calls which may

result from mutations in allele-differentiating regions. **inferGenotype** uses a frequency method to decide which alleles belong to the subjects genotype whereas **inferGenotypeBayesian** infers an subject's genotype applying a Bayesian framework and provides a confidence estimate associated with the genotype calls.

Frequency genotyping approach

inferGenotype identifies the fewest alleles that account for nearly all (default is 7/8) of the allele calls made. The user may opt to only use sequences which perfectly match germline alleles, and may opt to include potential novel alleles. (The genotype output is designed to be human readable, though plotGenotype can be used to make a colorful visualization.) For each allele, the number of sequences which match the germline are listed in the same order as the alleles are listed. The total number of sequences that match any allele of that gene is also given. To output these alleles as a names vector of nucleotide sequences, the user may use the function genotypeFasta. To save this vector to a fasta file, writeFasta may be used.

```
664,302
## 1
        IGHV1-2
                       02,04
                                             966
## 2
        IGHV1-3
                          01
                                      226
                                             226
## 3
        IGHV1-8 01,02_G234T
                                  467,370
                                             837
## 4
       IGHV1-18
                                      1005
                                            1005
                          01
## 5
       IGHV1-24
                          01
                                      105
                                             105
## 6
       IGHV1-46
                          01
                                      624
                                             624
## 7
       IGHV1-58
                       01,02
                                    23,18
                                              41
## 8
                    01,04,06 515,469,280
                                            1279
       IGHV1-69
                          01
## 9 IGHV1-69-2
                                       31
                                              31
##
                                                   note
## 1
## 2
## 3
## 4
## 5
## 6
## 7
## 8 Cannot distinguish IGHV1-69*01 and IGHV1-69D*01
## 9
# Make a colorful visualization. Bars indicate presence, not proportion.
plotGenotype(geno, text size = 10)
```



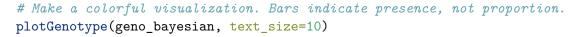
Bayesian genotyping approach

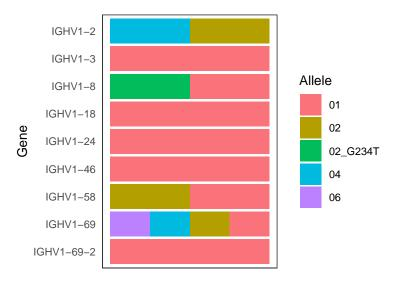
The method inferGenotypeBayesian analyzes the posterior probabilities of possible allele distributions, considering up to four distinct alleles per V gene, corresponding to a gene duplication with both loci being heterozygous (i.e., homozygous, heterozygous with one copy of each allele, etc.). The posterior probabilities for these four possible models are compared and a Bayes factor is calculated for the two most probable models. This Bayes factor reflects the confidence in the genotyping call of the method. The bayesian method doesn't use the strict cutoff criterion fraction_to_explain that inferGenotype uses wherein only the minimum set of alleles explaining 88% (7/8) of apparently-unmutated sequences are included in the genotype.

```
# Infer the individual's genotype, using the bayesian method
geno_bayesian <- inferGenotypeBayesian(AIRRDb, germline_db=SampleGermlineIGHV,
                                        novel=novel, find_unmutated=TRUE)
# Visualize the genotype and sequence counts
print(geno_bayesian)
##
           gene
                    alleles
                                     counts total
## 1
        IGHV1-2
                       02,04
                                    664,302
                                               966
## 2
        IGHV1-3
                          01
                                         226
                                               226
                       a004m
<u>и</u>ш о
         ~ ~
                                        070
                                               007
```

##	3	IGHV1-8	01,02_G234T	467,370	837		
##	4	IGHV1-18	01	1005	1005		
##	5	IGHV1-24	01	105	105		
##	6	IGHV1-46	01	624	624		
##	7	IGHV1-58	01,02	23,18	41		
##	8	IGHV1-69	01,04,06,02	515,469,280,15	1279		
##	9	IGHV1-69-2	01	31	31		
##					note	kh	
##	1					-1000	
##	2					4.20089197988625	
##	3					-1000	
##	4					-3.76643736033536	

##	5			4.753	335701924247
##	6			0.4574	155409315221
##	7			-20.39	932114156223
##	8	Cannot distinguish	n IGHV1-69*01 and I	[GHV1-69D*01	-1000
##	9			4.16	107190423977
##		kd	kt	kq	k_diff
##	1	-7.92846809405969	-139.556367176944	-313.583949130729	131.627899082884
##	2	-45.2911957825576	-84.2865868763307	-128.991761853586	49.4920877624439
##	3	-1.04759115960507	-102.524664723923	-247.193958844361	101.477073564318
##	4	-223.85293382607	-1000	-1000	220.086496465735
##	5	-18.2407545518045	-36.3580822723628	-57.1281856909991	22.9941115710469
##	6	-136.193264784335	-243.861955237939	-1000	136.65072019365
##	7	3.60009261357983	-1.38512929425796	-8.47869574581951	4.9852219078378
##	8	-277.291087469703	3.55051520054669	-143.380669247128	146.931184447674
##	9	-2.62766579768837	-7.97659112471034	-14.1087168959268	6.78873770192814





Correcting allele calls

Finally, the original V allele calls may be limited to only those within the inferred genotype. This can be done by using the function **reassignAlleles**. By correcting the calls in this manner, the user can greatly reduce the numer of ambiguous allele calls (where a single sample sequences is assigned to multiple V alleles, thus preventing the mutations analysis of allele-differentiating positions). Additionally, assignments to erroneous not-in-genotype alleles (expected to be ~5% ([2]), as mentioned above, are corrected in this manner.

```
# Use the personlized genotype to determine corrected allele assignments
# Updated genotype will be placed in the v_call_genotyped column
sample_db <- reassignAlleles(AIRRDb, genotype_db)</pre>
```

From here, one may proceed with further downstream analyses, but with the advantage of having

much-improved allele calls. Besides having discovered alleles not in the IMGT database, the calls made by IMGT have been tailored to the subject's genotype, greatly reducing the number of problematic calls, as can be seen below.

```
# Find the set of alleles in the original calls that were not in the genotype
not_in_genotype <- sample_db$v_call %>%
    strsplit(",") %>%
    unlist() %>%
    unique() %>%
    setdiff(names(genotype_db))
# Determine the fraction of calls that were ambigious before/after correction
# and the fraction that contained original calls to non-genotype alleles. Note
# that by design, only genotype alleles are allowed in "after" calls.
data.frame(Ambiguous=c(mean(grepl(",", sample_db$v_call)),
                       mean(grepl(",", sample_db$v_call_genotyped))),
           NotInGenotype=c(mean(sample_db$v_call %in% not_in_genotype),
                           mean(sample_db$v_call_genotyped %in% not_in_genotype)),
           row.names=c("Before", "After")) %>%
    t() \% > \% round(3)
##
                 Before After
```

Ambiguous 0.112 0.15 ## NotInGenotype 0.057 0.00

Evidence

generateEvidence uses the final corrected calls, the novel alleles and genotype information, the final genotype sequences and the starting reference germlines to build a table of evidence metrics supporting the final novel V allele detection.

```
evidence <- generateEvidence(sample_db, novel, geno, genotype_db, SampleGermlineIGHV, fields =</pre>
```

```
evidence %>%
  select(gene, allele, polymorphism_call, sequences, unmutated_frequency)
## # A tibble: 1 x 5
## # Rowwise:
##
     gene
             allele
                      polymorphism_call sequences unmutated_frequency
##
     <chr>
             <chr>
                      <chr>
                                              <int>
                                                                  <dbl>
## 1 IGHV1-8 02_G234T IGHV1-8*02_G234T
                                               864
                                                                  0.428
```

In this example, 864 sequences were unambiguously assigned to allele IGHV1-8*02_G234T, 42.82% of them unmutated.

References

- 1. Alamyar et al. (2010)
- 2. Munshaw and Kepler (2010)
- 3. Lefranc *et al.* (2003)